

# ASX **ANNOUNCEMENT**

28 October 2022



ASX: DEV | ACN: 009 799 553

**Activities Report for the Quarter Ended 30 September 2022** 

## **HIGHLIGHTS**

### Nabarlek Uranium Project, NT (100%)

- Two drill rigs currently testing priority uranium targets surrounding the historical Nabarlek Uranium Mine (previous production: 24Mlbs U<sub>3</sub>O<sub>8</sub> at 1.84% U<sub>3</sub>O<sub>8</sub>).
- Multiple broad down-hole intervals of fracture-hosted uranium mineralisation intersected within a dolerite at **Nabarlek South**. Uranium equivalent (eU<sub>3</sub>O<sub>8</sub>) highlights include:

22NBDD02 (Hole 2) 10.7m @ 1.20% eU₃O<sub>8</sub> from 123.4m, including:

3.2m @ 3.05% eU<sub>3</sub>O<sub>8</sub>

22NBDD27 (Hole 27)
 53.3m @ 0.23% eU₃O<sub>8</sub> from 82.3m, including:

0.6m @ 1.80% eU<sub>3</sub>O<sub>8</sub>; 1.3m @ 1.11% eU<sub>3</sub>O<sub>8</sub>

 Significant uranium intersected in basement rocks in broad-spaced reconnaissance Reverse Circulation (RC) drilling at the U42 prospect, including:

22NBRC014 (RC14)1.9m @ 0.44% eU<sub>3</sub>O<sub>8</sub> from 186.7m, including:

0.6m @ 1.03% eU<sub>3</sub>O<sub>8</sub>

- Drilling continues to test priority targets including the recently defined, large-scale Overload Prospect.
- · Assay results from drilling are pending.

#### Junee Copper-Gold Project, NSW (100%)

- Final assay results received from drilling at the Nangus Road Prospect.
- Shallow gold intercepts define a coherent open-ended north-south trend >1km long, within an anomalous bedrock copper halo broadening to the south.
- The results further enhance the potential for a porphyry copper-gold deposit at Nangus Road.
- Further drilling is planned for the current quarter.

# Corporate

- \$15 million raised at \$0.34 per share with a further \$2.2 million to be raised subject to shareholder approval at the Company's AGM.
- The Company is well-funded for its drill programme at Nabarlek, and for ongoing exploration and drilling activities at the Junee and Sovereign Projects, with \$19.1M in cash at quarter-end.

www.devexresources.com.au



## 1. NABARLEK URANIUM-COPPER-GOLD PROJECT, NT (100%)

Drilling continued during the Quarter, testing priority uranium targets surrounding the historical **Nabarlek Uranium Mine** (previous production: 24Mlbs  $U_3O_8$  at 1.84%  $U_3O_8$ ), located in the heart of the world-class Alligator Rivers Uranium Province (ARUP) in the Northern Territory.

DevEx holds an extensive tenement package in the ARUP which is centred on, and includes, the former **Nabarlek Mine**, considered Australia's highest-grade uranium mine (Figure 1).

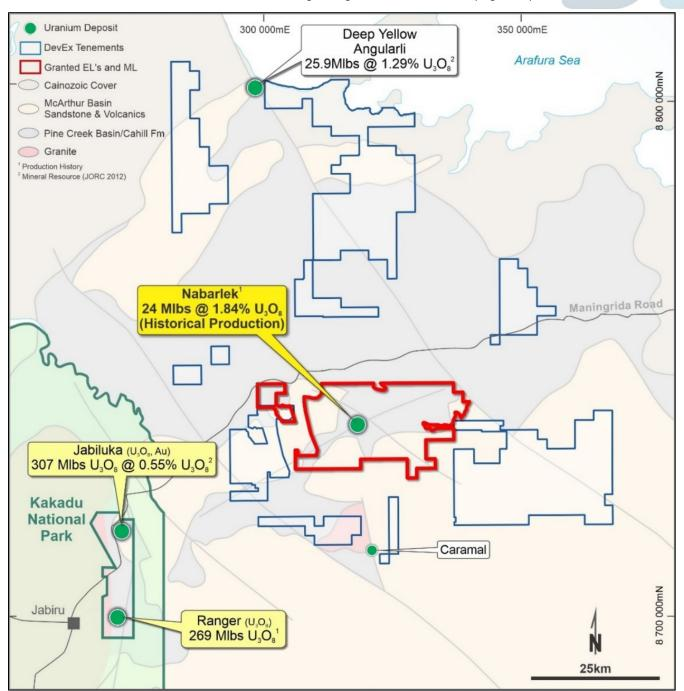


Figure 1: Nabarlek Project Location.

Two drill rigs are currently on site, testing multiple historical uranium prospects surrounding Nabarlek, including Nabarlek South, U42, Coopers, the U40-to-Zeus Trend, the KP Prospect and the recently defined Overload Prospect (Figure 2).

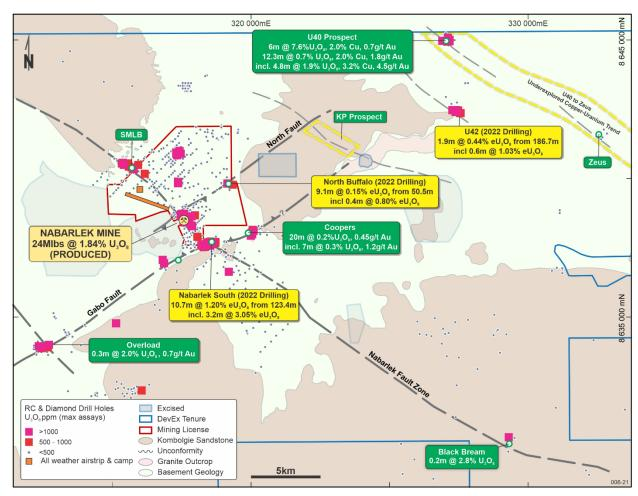


Figure 2: Nabarlek Project – Uranium Prospects, including the historic Nabarlek Uranium mine.

At **Nabarlek South**, preliminary uranium equivalent results from diamond (DD) drilling have defined significant fracture-hosted uranium mineralisation within altered dolerite that lies adjacent to the projected intersection of two uranium-bearing faults: the north-west **Nabarlek Fault** and east-north-east **Gabo Fault**. Current drilling is designed to cross both these structural orientations, with holes angled to the south-west.

Drilling and down-hole gamma probe information indicate high-grade uranium in narrow fractures which bulk out over broader uranium equivalent zones, with highlights including:

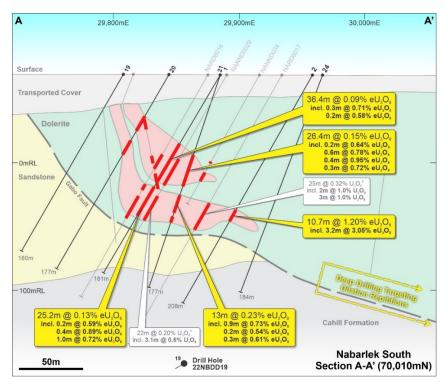
- 22NBDD02 (Hole 2)
   10.7m @ 1.20% eU3O8 from 123.4m
- 22NBDD27 (Hole 27) 53.3m @ 0.23% eU<sub>3</sub>O<sub>8</sub> from 82.3m including
   1.3m @ 1.11% eU<sub>3</sub>O<sub>8</sub> and 5.3m @ 0.52% eU<sub>3</sub>O<sub>8</sub>

Preliminary geological interpretation suggests the uranium mineralisation is associated with apparent flattening of the regional Gabo Fault. The potential for a continuation, or repeat, of this flattening presents as a valid target model, and further step-out drilling is planned to the east and west where historical drilling remains unreliable.

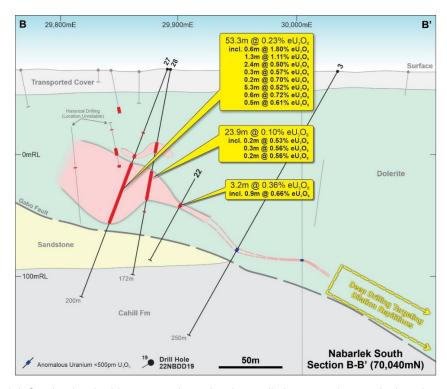
In addition, a strong historical radon-track-etch anomaly lies immediately to the east of Nabarlek South and requires further assessment following the information gained from Holes 30 and 31 (Figure 5).

This radon anomaly is offset from the main Nabarlek South mineralisation and could highlight a deeper target down-plunge from the currently defined mineralisation.

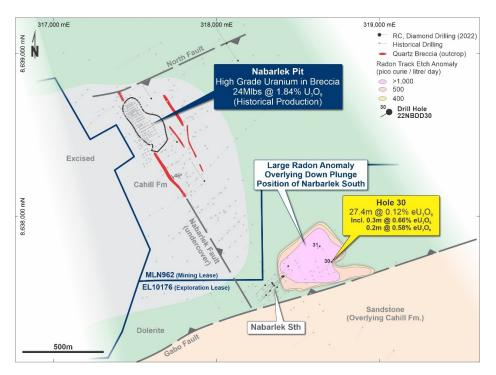
Significant results from DD drilling at Nabarlek South are reported as down-hole intercepts as true widths are not currently known. Results are presented in Figures 3 and 4 below.



**Figure 3**: Nabarlek South – local grid cross-sections showing preliminary uranium equivalent down-hole results from DD drilling (refer to Figure 6 for drill-hole locations).



**Figure 4**: Nabarlek South – local grid cross-sections showing preliminary uranium equivalent down-hole results from DD drilling (refer to Figure 6 for drill-hole locations).



**Figure 5**: Location of Nabarlek South drilling which is targeting uranium mineralisation at the junction between the Nabarlek and Gabo Faults.

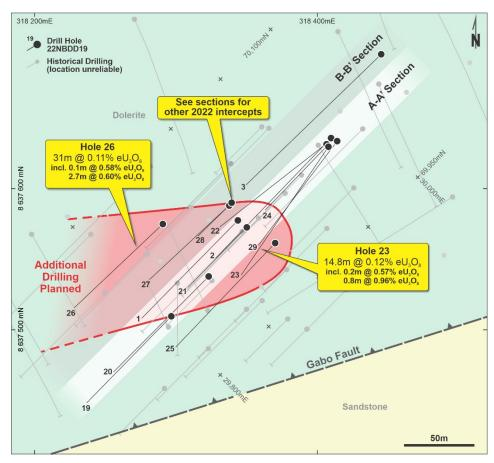


Figure 6: Location plan of Nabarlek South drilling and temporary local grid for reference to cross-sections.

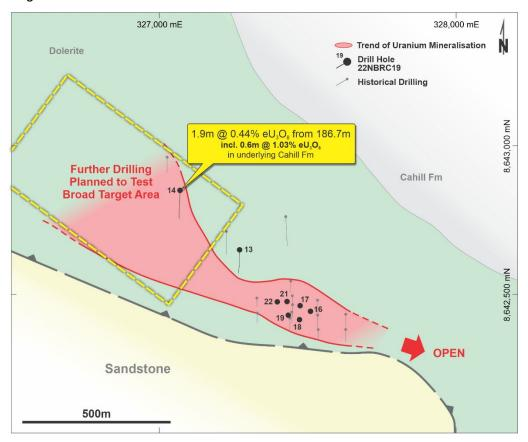
At **U42**, broad-spaced reconnaissance RC drilling testing for uranium mineralisation, both within a fault-controlled dolerite and also in the underlying Cahill Formation, has intersected an interval of significant uranium mineralisation.

Preliminary in-hole gamma probe measurements (EZ-Gamma), from within the RC rods, estimate

22NBRC014 (RC14)
 1.9m @ 0.44% eU<sub>3</sub>O<sub>8</sub> from 186.7m, including
 0.6m @ 1.03% eU<sub>3</sub>O<sub>8</sub>

Although laboratory analysis is required, the spot pXRF readings support the presence of uranium mineralisation in the one metre sample interval.

These preliminary results are exciting, considering the extremely wide spacing of the RC drilling surrounding Hole RC14.



**Figure 7**: U42 Prospect – broad-spaced reconnaissance RC hole 22NBRC14 has intersected high-grade uranium mineralisation beneath the dolerite (unknown orientation). The mineralisation is open in all directions over significant distances.

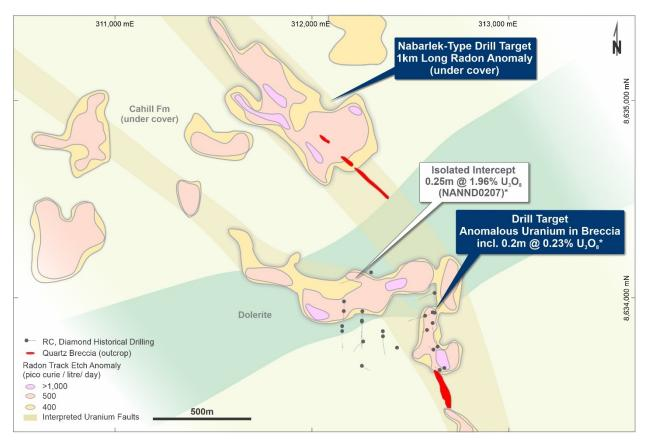
Drill-hole sampling and laboratory submission for uranium and gold analysis is ongoing with assays pending.

In addition to these prospects, DevEx's ongoing historical data review and new geological mapping has identified a large-scale and highly prospective series of drill targets at the **Overload Prospect**.

New mapping by the Company has identified continuation of a quartz breccia to the north of the dolerite and in a similar structural position to Nabarlek. This breccia trends to the north-west under cover where a large +1km long historical radon-track-etch anomaly lies.

The scale of this target bears close similarity to the broader footprint defining the Nabarlek uranium system.

Overload represents an exciting Nabarlek/Ranger-type uranium exploration drill target. The Company has recently commenced drill testing at the target and drilling will continue until the onset of the wet season.



**Figure 8**: Overload Prospect – historical drilling of a uranium-bearing Nabarlek-type quartz breccia required further RC/DD drilling down-dip into more prospective lower Cahill Formation Rocks, along with testing a large radon-track etch anomaly to the north.

#### 2. JUNEE COPPER-GOLD PROJECT, NSW (100%)

Reconnaissance air-core (AC) intercepts including 1m @ 4.9g/t Au from 42m (22JNAC081), 5m @ 1.3g/t Au from 6m (22JNAC062) and 3m @ 1.3g/t Au from 4m (22JNAC013) continue to define the presence of a coherent north-south oriented, shallow copper-gold zone which extends for over 1 kilometre.

This follows on from previous intercepts along strike including: 4m @ 2.5g/t Au from 28m, *including* 1m @ 6.3g/t Au at the bottom-of-hole (22JNAC041) (Figure 9a).

Encompassing this gold trend, AC drilling has also defined anomalous copper mineralisation (500 to 2,100ppm Cu maximum). Of most interest is the broadening (>400 metres wide) of the anomalous copper mineralisation on the southernmost AC traverse, near the northern contact of the Nangus Road monzonite intrusion (see Figure 9b).

A significant gap in drill coverage to the south requires further drilling to test this broad copper zone.

The shallow copper-gold zone lies within a broad 200-metre-wide zone of strongly altered (phyllic to localised advanced argillic alteration) and sheared andesite volcanic rocks which in turn are flanked by propylitic altered monzonite intrusions to the east and west. Preliminary alteration analyses of the deeper drilling indicates alteration characteristics typical of rocks positioned above a porphyry coppergold system.

The close association of copper and other pathfinder elements with gold mineralisation continues to support the potential for a porphyry copper-gold system at Junee.

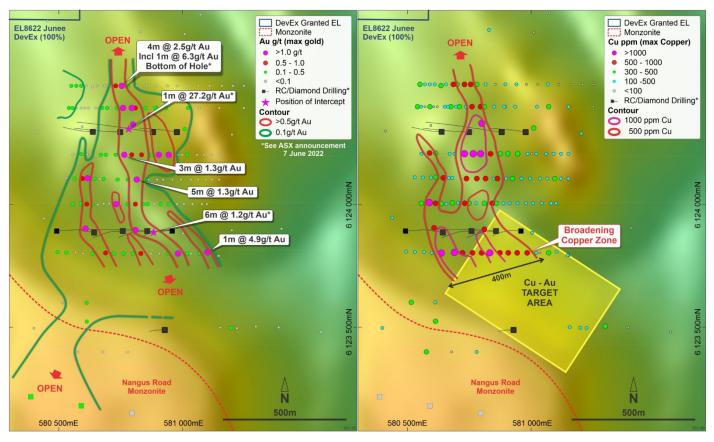


Figure 9a: Nangus Road Prospect showing location of current drill-holes. AC drilling has been thematically mapped to show maximum gold values down the hole.

**Figure 9b:** Nangus Road Prospect showing maximum copper values down the hole. Copper mineralisation is broadening to the south.

A combined RC/AC/DD drilling programme is planned to commence in the December Quarter which will test the extensions of the Nangus Road target in tandem with regional geochemical and geophysical targets that have recently been identified.

#### 3. SOVEREIGN NICKEL-COPPER-PGE PROJECT, WA, 100% and 50% Earn-In

The Company is preparing for recommencement of exploration activities at Sovereign focussing on several prospective mafic-ultramafic horizons within the larger Sovereign Mafic-Ultramafic Intrusion.

A recent 2D seismic survey undertaken by Chalice Mining Limited at its Gonneville Ni-Cu-PGE deposit to the south, has demonstrated the broader capability to map the intrusion at depth. DevEx is currently reviewing the opportunity to utilise 2D seismic to model the sub-surface geometry over the 12km long Sovereign Intrusion and, in particular, map prospective horizons previously encountered in the Company's broad spaced diamond drilling.

The 2D seismic has potential to complement the Company's ongoing ground electromagnetic survey which is scheduled to re-commence in December following conclusion of the harvest season.

Both activities are expected to lead to additional diamond drilling in March quarter 2023.

#### 4. OTHER PROJECTS

The Company is currently assessing the mineral exploration potential within several of its larger exploration applications areas, including the West Musgraves (WA) and Mount Garnet and Peters Creek Volcanics (Queensland).

The Company is currently progressing land access negotiations at its North-Cobar tenement.

No significant activities were completed during the quarter on the Basin Creek Gold Project, NSW, or the Dundas Gold Project, WA.

#### 5. PROJECT SUMMARY

This section is provided in compliance with Listing Rule 5.3.

#### **Tenements**

A full list of tenements held by the Company is included in Appendix 1.

# Changes in tenements held during the Quarter:

Location in Australia	Project	Tenement No.	Registered Holder	Nature of Interests
WA	West Musgrave	E69/4066	G E Resources Pty Ltd – 100%	Application
		E69/4067	G E Resources Pty Ltd – 100%	Application
		E69/4068	G E Resources Pty Ltd – 100%	Application
		E69/4069	G E Resources Pty Ltd – 100%	Application
	Sovereign	E70/6229	G E Resources Pty Ltd – 100%	Application
NSW Basin Creek EL946		EL9461	TRK Resources Pty Ltd – 100%	Application/ Granted
	Junee	EL9448	TRK Resources Pty Ltd – 100%	Granted
	Cobar	EL9061	TRK Resources Pty Ltd – 100%	Surrendered
QLD	Copper Green	EMP28009	Copper Green Pty Ltd – 100%	Granted
	Applications	EMP28012	Copper Green Pty Ltd – 100%	Granted

## Changes in farm-in or farm-out agreements during the Quarter:

None

# **Expenditure**

Exploration and evaluation expenditure incurred during the Quarter was \$2,703,807 (YTD: \$2,703,807). In addition, the Company has spent \$495,909 on administration costs, including staff costs during the quarter (YTD: \$495,909).



#### 6. CORPORATE

The Group's cash balance at 30 September was \$19,102,161.

On 23 August 2022 the Company completed the first tranche of its capital raising to sophisticated and professional investors, issuing 44,117,647 shares at \$0.34 raising \$15 million (before costs).

The second tranche ("Tranche 2") of the placement will be completed subject to obtaining shareholder approval at the annual general meeting to be held on 22 November 2022. Tranche 2 will result in the issue of approximately 6,544,118 million shares to Directors or their associates to raise \$2.2 million (before costs).

The Company also issued 1,250,000 shares during the quarter following the exercise of unlisted options.

Payments reported in the Appendix 5B under section 6.1 consist of remuneration paid to the executive and non-executive directors.

Refer Appendix 5B for further information.

This announcement has been authorised for release by the Board.

Brendan Bradley Managing Director

For further information, please contact:

Brendan Bradley, Managing Director DevEx Resources Limited info@devexresources.com.au Telephone +61 8 6186 9490 For media inquiries, please contact:

Nicholas Read Read Corporate info@readcorporate.com.au Telephone: +61 8 9388 1474

#### **REFERENCES**

#### **NABARLEK PROJECT**

- 1. Production History:
  - a. McKay, A.D. & Miezitis, Y., 2001. Australia's uranium resources, geology and development of deposits. AGSO-Geoscience Australia, Mineral Resources Report 1.
  - b. ERA Annual Production Reports 2001 to 2018.
- 2. Mineral Resource Estimate:
  - a. Energy Resources of Australia Ltd (ASX: ERA) Annual Statement of Reserves and Resources January 2018.
  - b. Vimy Resources Limited Mineral Resource Statement 20 March 2019.

#### **COMPETENT PERSON STATEMENT**

The Information in this report that relates to Exploration Results for the Nabarlek Uranium-Copper-Gold Project is extracted from the ASX announcements titled: "More Significant Uranium Intersected at Nabarlek" released on 19 October 2022, "High Grade Uranium Intersected at Nabarlek" released on 9 August 2022, "DevEx ramps-up exploration at Nabarlek Uranium Project, NT after identifying new high-grade targets" released on 29 September 2021, which are available at <a href="https://www.devexresources.com.au">www.devexresources.com.au</a>.

The Information in this report that relates to Exploration Results for the Junee Copper-Gold Project is extracted from the ASX announcements titled: "Shallow air-core intercepts continue to define extensive gold zone at Junee Project, NSW" released on 5 August 2022, "Shallow high-grade gold hits defines extensive gold zone at Junee Project, NSW" released on 7 June 2022, "Initial Assay Results Indicate Potential for Porphyry Copper Gold System at Junee" released on 26 April 2022, which are available at <a href="https://www.devexresources.com.au">www.devexresources.com.au</a>.

The Company confirms that it is not aware of any new information or data that materially affects the information included in the above original market announcements. The Company confirms that the form and context in which the Competent Person's findings are presented have not been materially modified from the original market announcements.

#### FORWARD LOOKING STATEMENT

This announcement contains forward-looking statements which involve a number of risks and uncertainties. These forward-looking statements are expressed in good faith and believed to have a reasonable basis. These statements reflect current expectations, intentions or strategies regarding the future and assumptions based on currently available information. Should one or more of the risks or uncertainties materialise, or should underlying assumptions prove incorrect, actual results may vary from the expectations, intentions and strategies described in this announcement. No obligation is assumed to update forward looking statements if these beliefs, opinions and estimates should change or to reflect other future developments.

# **Appendix 1 – Tenement Schedule**

State	Project	Tenement	Status	Current Equity
NT	Nabarlek	MLN962	Granted	100%
	West Arnhem	EL10176	Granted	100%
		EL24371	Granted	100%
		EL23700	Granted	100%
		ELA24878	Application	100% -Transfer pending
		ELA31519	Application	100%
		ELA31520	Application	100%
		ELA31521	Application	100%
		ELA31522	Application	100%
		ELA31523	Application	100%
		ELA31557	Application	100%
		ELA25384	Application	100%
		ELA25385	Application	100%
		ELA25386	Application	100%
		ELA25389	Application	100%
		ELA27513	Application	100%
		ELA27514	Application	100%
		ELA27515	Application	100%
		ELA32475	Application	100%
		ELA29947	Application	100%
		ELA29945		100%
			Application	
		ELA28316	Application	100%
		ELA29897	Application	100%
		ELA30073	Application	100%
	Copper Green Applications	EL33163	Application	100%
WA	Dundas	E63/1860	Granted	100%
	Sovereign	E70/3405	Granted	0% - subject to earn in for all
				mineral and metal rights,
				excluding bauxite.
		E70/5365	Granted	100%
		E70/6229	Application	100%
	West Yilgarn	E70/5363	Granted	100%
	-	E70/5364	Granted	100%
		E70/5366	Application	100%
		E70/5404	Granted	100%
		E70/5760	Granted	100%
		E70/5390	Application	100%
		E70/5499	Granted	100%
		E70/5543	Application	100%
	West Musgrave	E69/3958	Application	100%
		E69/3959	Application	100%
		E69/3960	Application	100%
		E69/3961	Application	100%
		E69/3962	Application	100%
		E69/3971	Application	100%
		E69/3972	Application	100%
		E69/3973	Application	100%
		E69/3977		100%
			Application	
		E69/3978	Application	100%
		E69/3979	Application	100%

State	Project	Tenement	Status	Current Equity
		E69/4038	Application	100%
		E69/4039	Application	100%
		E69/4066	Application	100%
		E69/4067	Application	100%
		E69/4068	Application	100%
		E69/4069	Application	100%
NSW	Junee	EL8622	Granted	100%
		EL8767	Granted	100%
		EL8835	Granted	100%
		EL8851	Granted	100%
		EL9448	Granted	100%
	Basin Creek	EL8939	Granted	100%
		EL9013	Granted	100%
		EL9049	Granted	100%
		EL9461	Granted	100%
	Cobar	EL8136	Granted	80%
		EL9051	Granted	100%
	Hume	EL8992	Granted	100%
QLD	Copper Green	EPM28009	Granted	100%
	Applications	EPM28012	Granted	100%
		EPM28366	Application	100%
		EPM28367	Application	100%
		EPM28368	Application	100%
		EPM28390	Application	100%

# Appendix 5B

# Mining exploration entity or oil and gas exploration entity quarterly cash flow report

Name of entity

DEVEX RESOURCES LIMITED		
ABN Quarter ended ("current quarter")		
74 009 799 553	30 SEPTEMBER 2022	

Consolidated statement of cash flows		Current quarter \$A'000	Year to date (3 months) \$A'000
1.	Cash flows from operating activities		
1.1	Receipts from customers		
1.2	Payments for		
	(a) exploration & evaluation	(2,704)	(2,704)
	(b) development	-	-
	(c) production	-	-
	(d) staff costs	(125)	(125)
	(e) administration and corporate costs	(371)	(371)
1.3	Dividends received (see note 3)	-	-
1.4	Interest received	58	58
1.5	Interest and other costs of finance paid	(6)	(6)
1.6	Income taxes paid	-	-
1.7	Government grants and tax incentives	-	-
1.8	Other (provide details if material)	-	-
1.9	Net cash from / (used in) operating activities	(3,148)	(3,148)

2.	Cash flows from investing activities		
2.1	Payments to acquire or for:		
	(a) entities	-	-
	(b) tenements	-	-
	(c) property, plant and equipment	(31)	(31)
	(d) exploration & evaluation	-	-
	(e) investments	-	-
	(f) other non-current assets	-	-

ASX Listing Rules Appendix 5B (17/07/20)

Con	solidated statement of cash flows	Current quarter \$A'000	Year to date (3 months) \$A'000
2.2	Proceeds from the disposal of:		
	(a) entities	-	-
	(b) tenements	-	-
	(c) property, plant and equipment	-	-
	(d) investments	-	-
	(e) other non-current assets	-	-
2.3	Cash flows from loans to other entities	-	-
2.4	Dividends received (see note 3)	-	-
2.5	Other (provide details if material)	-	-
2.6	Net cash from / (used in) investing activities	(31)	(31)

3.	Cash flows from financing activities		
3.1	Proceeds from issues of equity securities (excluding convertible debt securities)	15,000	15,000
3.2	Proceeds from issue of convertible debt securities	-	-
3.3	Proceeds from exercise of options	168	168
3.4	Transaction costs related to issues of equity securities or convertible debt securities	(869)	(869)
3.5	Proceeds from borrowings	-	-
3.6	Repayment of borrowings	(23)	(23)
3.7	Transaction costs related to loans and borrowings	-	-
3.8	Dividends paid	-	-
3.9	Other (Security Deposits)	132	132
3.10	Net cash from / (used in) financing activities	14,408	14,408

4.	Net increase / (decrease) in cash and cash equivalents for the period		
4.1	Cash and cash equivalents at beginning of period	7,873	7,873
4.2	Net cash from / (used in) operating activities (item 1.9 above)	(3,148)	(3,148)
4.3	Net cash from / (used in) investing activities (item 2.6 above)	(31)	(31)
4.4	Net cash from / (used in) financing activities (item 3.10 above)	14,408	14,408

Con	solidated statement of cash flows	Current quarter \$A'000	Year to date (3 months) \$A'000
4.5	Effect of movement in exchange rates on cash held	-	-
4.6	Cash and cash equivalents at end of period	19,102	19,102

5.	Reconciliation of cash and cash equivalents at the end of the quarter (as shown in the consolidated statement of cash flows) to the related items in the accounts	Current quarter \$A'000	Previous quarter \$A'000
5.1	Bank balances	19,102	19,102
5.2	Call deposits	-	-
5.3	Bank overdrafts	-	-
5.4	Other (provide details)	-	-
5.5	Cash and cash equivalents at end of quarter (should equal item 4.6 above)	19,102	19,102

Payments to related parties of the entity and their associates	Current quarter \$A'000
Aggregate amount of payments to related parties and their associates included in item 1	(187)
Aggregate amount of payments to related parties and their associates included in item 2	-
	Aggregate amount of payments to related parties and their associates included in item 1  Aggregate amount of payments to related parties and their

Note: if any amounts are shown in items 6.1 or 6.2, your quarterly activity report must include a description of, and an explanation for, such payments.

7.	Financing facilities  Note: the term "facility' includes all forms of financing arrangements available to the entity.  Add notes as necessary for an understanding of the sources of finance available to the entity.	Total facility amount at quarter end \$A'000	Amount drawn at quarter end \$A'000	
7.1	Loan facilities	-	-	
7.2	Credit standby arrangements	-	-	
7.3	Other (please specify)	-	-	
7.4	Total financing facilities	-	-	
7.5	Unused financing facilities available at qu	uarter end		
7.6	Include in the box below a description of each facility above, including the lender, interest rate, maturity date and whether it is secured or unsecured. If any additional financing facilities have been entered into or are proposed to be entered into after quarter end, include a note providing details of those facilities as well.			

8.	Estimated cash available for future operating activities	\$A'000
8.1	Net cash from / (used in) operating activities (item 1.9)	(3,148)
8.2	(Payments for exploration & evaluation classified as investing activities) (item 2.1(d))	-
8.3	Total relevant outgoings (item 8.1 + item 8.2)	(3,148)
8.4	Cash and cash equivalents at quarter end (item 4.6)	19,102
8.5	Unused finance facilities available at quarter end (item 7.5)	-
8.6	Total available funding (item 8.4 + item 8.5)	19,102
8.7	Estimated quarters of funding available (item 8.6 divided by item 8.3)	6

Note: if the entity has reported positive relevant outgoings (ie a net cash inflow) in item 8.3, answer item 8.7 as "N/A". Otherwise, a figure for the estimated quarters of funding available must be included in item 8.7.

8.8 If item 8.7 is less than 2 quarters, please provide answers to the following questions:

8.8.1 Does the entity expect that it will continue to have the current level of net operating cash flows for the time being and, if not, why not?

Ans	wer	N	/Δ
AH 13	WCI.	1 1/	$\overline{}$

8.8.2 Has the entity taken any steps, or does it propose to take any steps, to raise further cash to fund its operations and, if so, what are those steps and how likely does it believe that they will be successful?

۸ ـ		<b>~ r.</b>	N I	/ ۸
Αr	ารพ	er.	IN.	/A

8.8.3 Does the entity expect to be able to continue its operations and to meet its business objectives and, if so, on what basis?

Answer: N/A

Note: where item 8.7 is less than 2 quarters, all of questions 8.8.1, 8.8.2 and 8.8.3 above must be answered.

# Compliance statement

- This statement has been prepared in accordance with accounting standards and policies which comply with Listing Rule 19.11A.
- 2 This statement gives a true and fair view of the matters disclosed.

Date: 28 October 2022

Authorised by: The Board

#### **Notes**

- 1. This quarterly cash flow report and the accompanying activity report provide a basis for informing the market about the entity's activities for the past quarter, how they have been financed and the effect this has had on its cash position. An entity that wishes to disclose additional information over and above the minimum required under the Listing Rules is encouraged to do so.
- If this quarterly cash flow report has been prepared in accordance with Australian Accounting Standards, the definitions in, and provisions of, AASB 6: Exploration for and Evaluation of Mineral Resources and AASB 107: Statement of Cash Flows apply to this report. If this quarterly cash flow report has been prepared in accordance with other accounting standards agreed by ASX pursuant to Listing Rule 19.11A, the corresponding equivalent standards apply to this report.
- 3. Dividends received may be classified either as cash flows from operating activities or cash flows from investing activities, depending on the accounting policy of the entity.
- 4. If this report has been authorised for release to the market by your board of directors, you can insert here: "By the board". If it has been authorised for release to the market by a committee of your board of directors, you can insert here: "By the [name of board committee eg Audit and Risk Committee]". If it has been authorised for release to the market by a disclosure committee, you can insert here: "By the Disclosure Committee".
- 5. If this report has been authorised for release to the market by your board of directors and you wish to hold yourself out as complying with recommendation 4.2 of the ASX Corporate Governance Council's *Corporate Governance Principles and Recommendations*, the board should have received a declaration from its CEO and CFO that, in their opinion, the financial records of the entity have been properly maintained, that this report complies with the appropriate accounting standards and gives a true and fair view of the cash flows of the entity, and that their opinion has been formed on the basis of a sound system of risk management and internal control which is operating effectively.